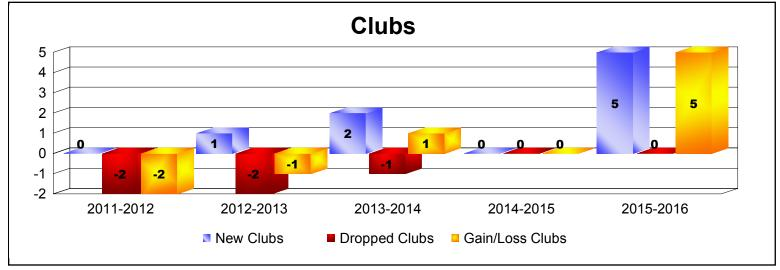
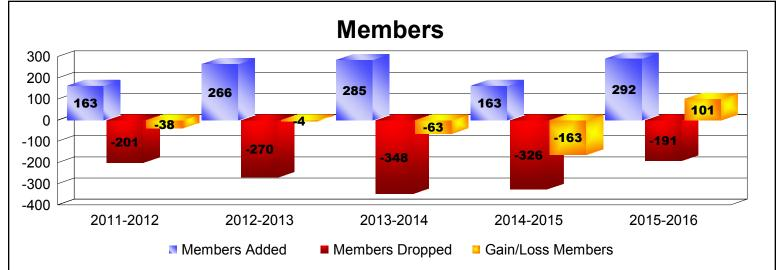
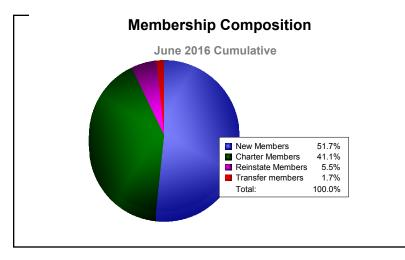
District 310 D

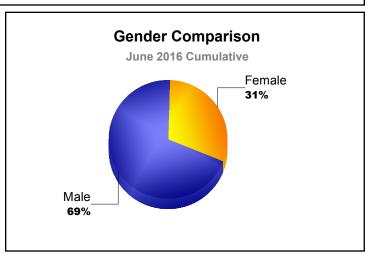
As of June 2016 Cumulative

Year	New Clubs	Dropped Clubs	Gain/ Loss Clubs	New Members	Charter Members	Reinstate Members	Transfer Members	Total Member Added	Total Members Dropped	Gain/ Loss Members
2011-2012	0	-2	-2	143	0	8	12	163	-201	-38
2012-2013	1	-2	-1	166	29	68	3	266	-270	-4
2013-2014	2	-1	1	195	43	43	4	285	-348	-63
2014-2015	0	0	0	146	4	10	3	163	-326	-163
2015-2016	5	0	5	151	120	16	5	292	-191	101
Average	2	-1	1	160	39	29	5	234	-267	-33









MBR0065 Page 1 of 1 9/15/2016 10:43:20AM